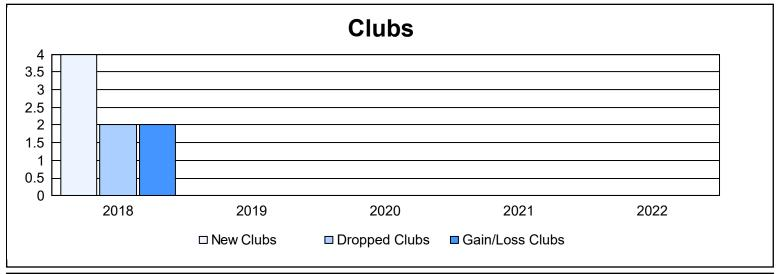
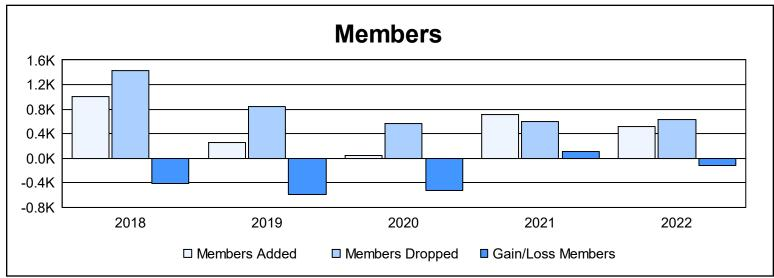
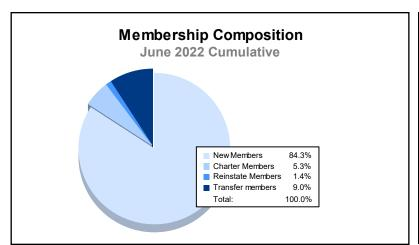
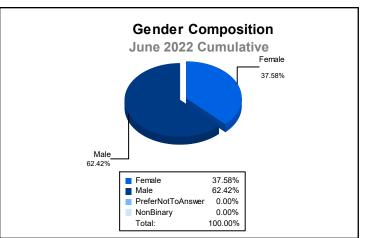
District 389 As of June 2022 Cumulative

Year	New Clubs	Dropped Clubs	Gain/ Loss Clubs	New Members	Charter Members	Reinstate Members	Transfer Members	Total Member Added	Total Members Dropped	Gain/ Loss Members
2017-2018	4	2	2	687	246	23	56	1,012	1,426	-414
2018-2019	0	0	0	170	40	1	39	250	841	-591
2019-2020	0	0	0	0	17	0	32	49	569	-520
2020-2021	0	0	0	496	53	19	147	715	599	116
2021-2022	0	0	0	429	27	7	46	509	626	-117
Average	1	0	0	356	77	10	64	507	812	-305









MBR0065 Page 2 of 2 9/12/2022 2:35:51PM